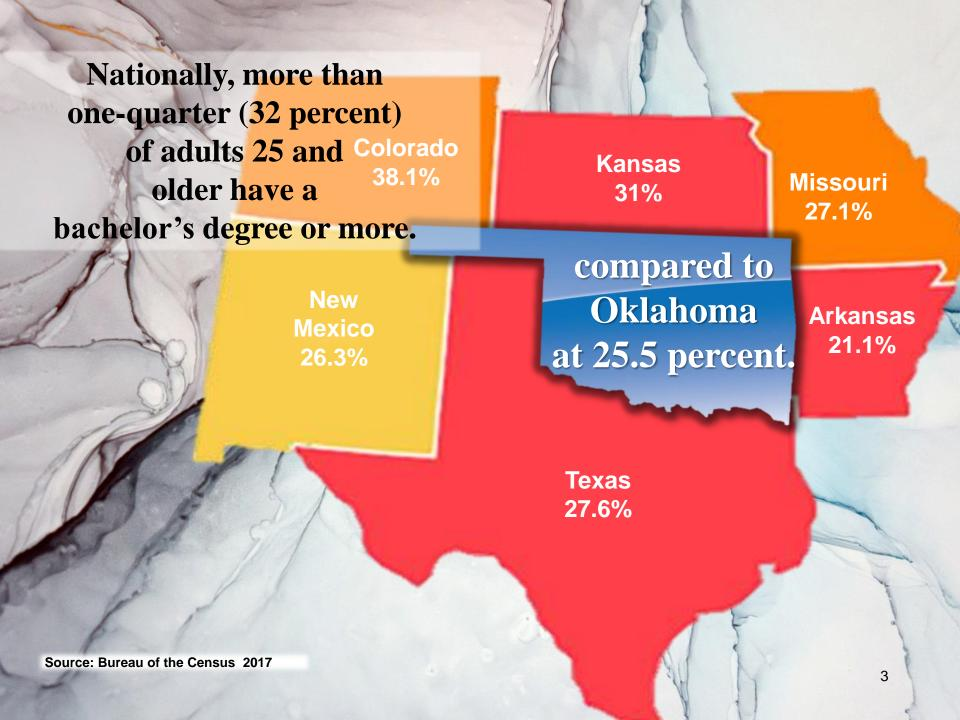
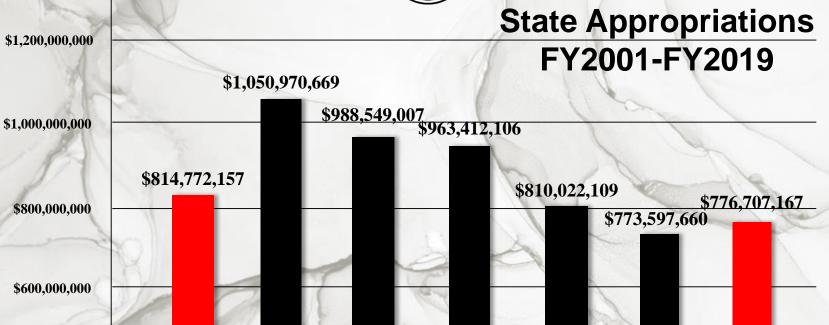



IOD ODENING	S BY OCCUPATION AND	EDUCATION LEVEL	AN THURS ANDEN
JUD UPENINGS	DI UCCUPATION AND	COUGATION LEVEL	IN INUUSANDS)

	JOB 0	COPATION AND	OFATION AND EDUCATION LEVEL (IN THOUSANDS)					
OCCUPATION	Less than high school	High school diploma	Some college/ no degree	Associate's degree	Bachelor's degree	Master's degree or better		
Managerial and Professional Office	3	19	27	10	40	16		
STEM	1	2	5	2	9	3		
Social Sciences	٨	67% of	all jobs	ereated i	1			
Community Services and Arts	67% of all jobs created in Oklahoma by 2020 will require some college,							
Education	a long-term certificate or a college degree.  37% of all jobs created in Oklahoma by 2020 will require an associate's degree, bachelor's degree or higher.							
Healthcare Professional and Technical								
Healthcare Support								
Food and Personal Services								
Sales and Office Support	8	51	57	15	31	5		
Blue Collar	24	69	36	10	10	1		
TOTAL	58	193	170	62	135			





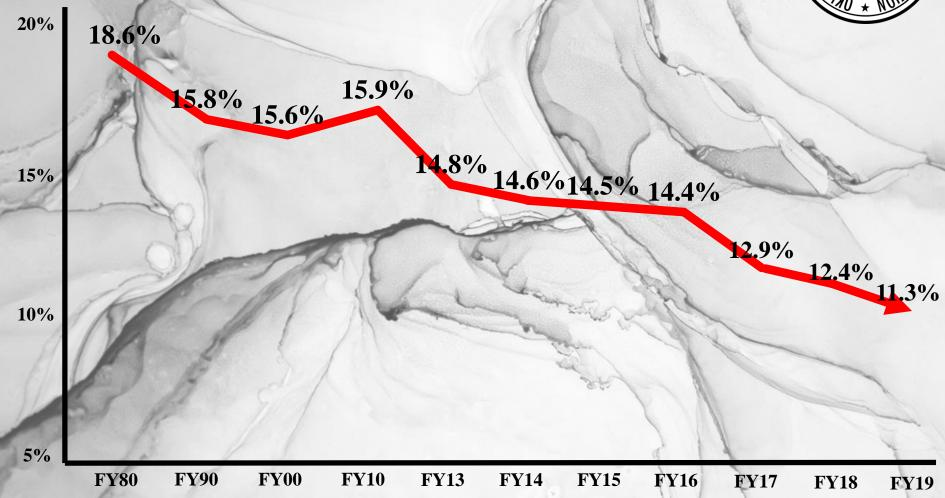




<sup>\*</sup> Since the Recession in FY08, higher education has been cut \$274.3 million. (26%)

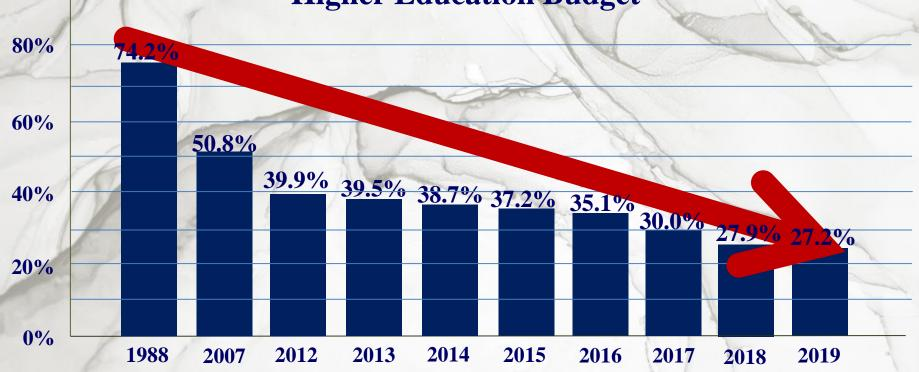
### Higher Education's Percent of Oklahoma Total State Appropriations



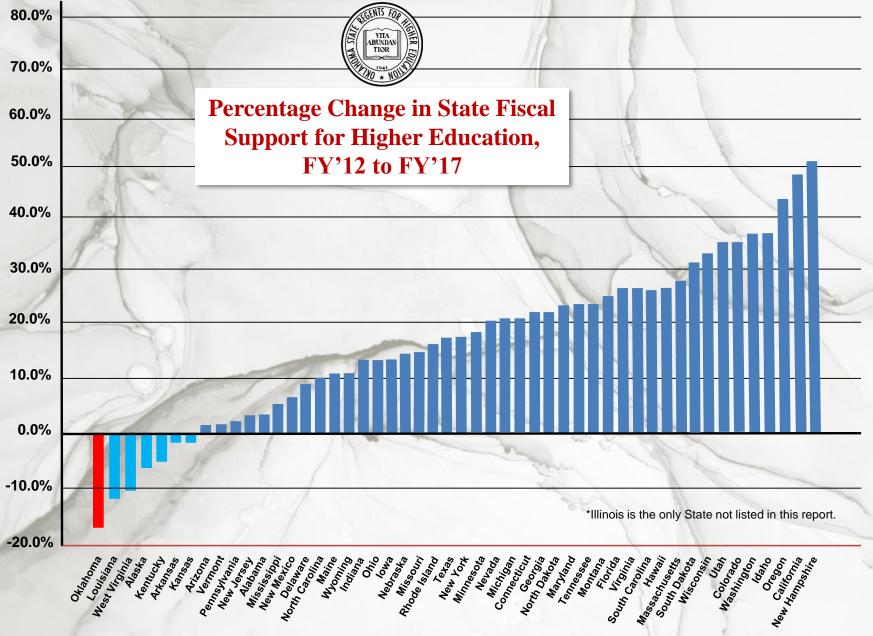




#### State Appropriations as a percent of Total Higher Education Budget

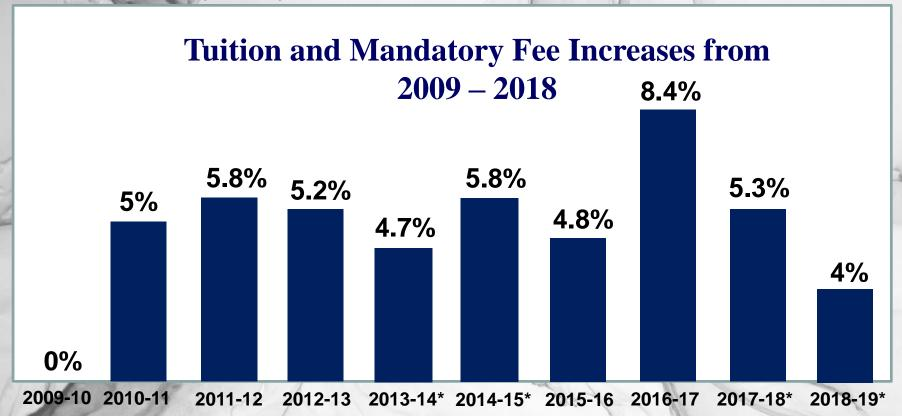


100%



#### **COLLEGE AFFORDABILITY**

Source: Oklahoma State Regents for Higher Education



Average of 4.9%

Institutions with no tuition increases:

\*2013-14 - OU and OSU.

\*2014-15 - OSU and WOSC.

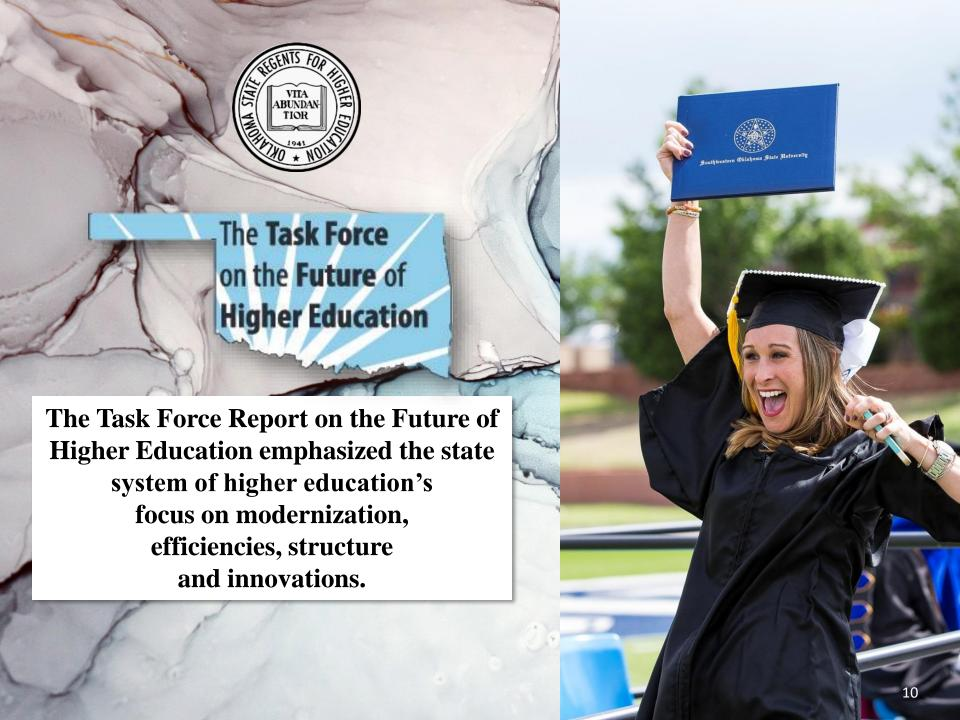
\*2017-18 OPSU and USAO.

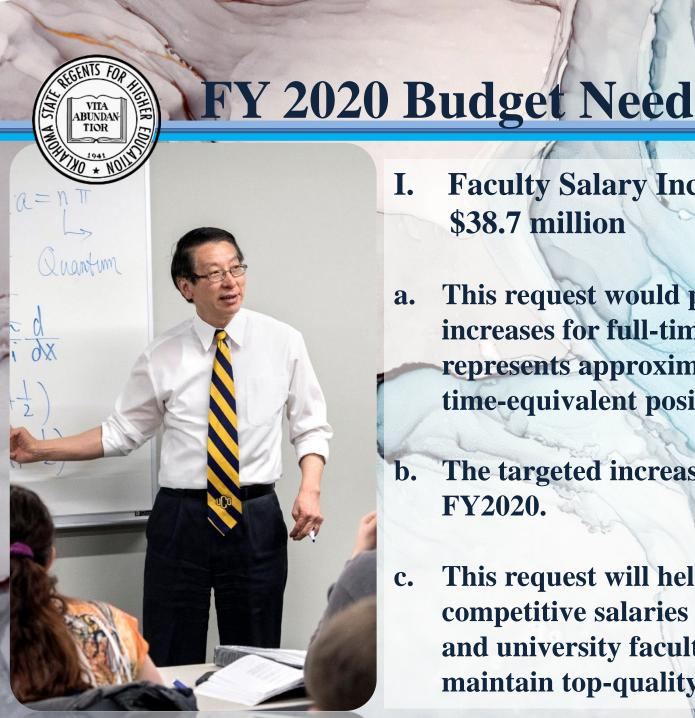
\*2018-19 OU, SEOSU, EOSC, and MSC.

8 WORLD REPORT

- Oklahoma is 7<sup>th</sup> lowest for tuition and fees
- Oklahoma is 10<sup>th</sup> lowest for student debt at graduation

OKLAHOMA





Faculty Salary Increases – \$38.7 million

This request would provide salary a. increases for full-time faculty and represents approximately 6,762 fulltime-equivalent positions.

The targeted increase is 7.5 percent for FY2020.

This request will help to ensure competitive salaries to retain our college and university faculty, and help to maintain top-quality instruction. 11



# FY 2020 Budget Need



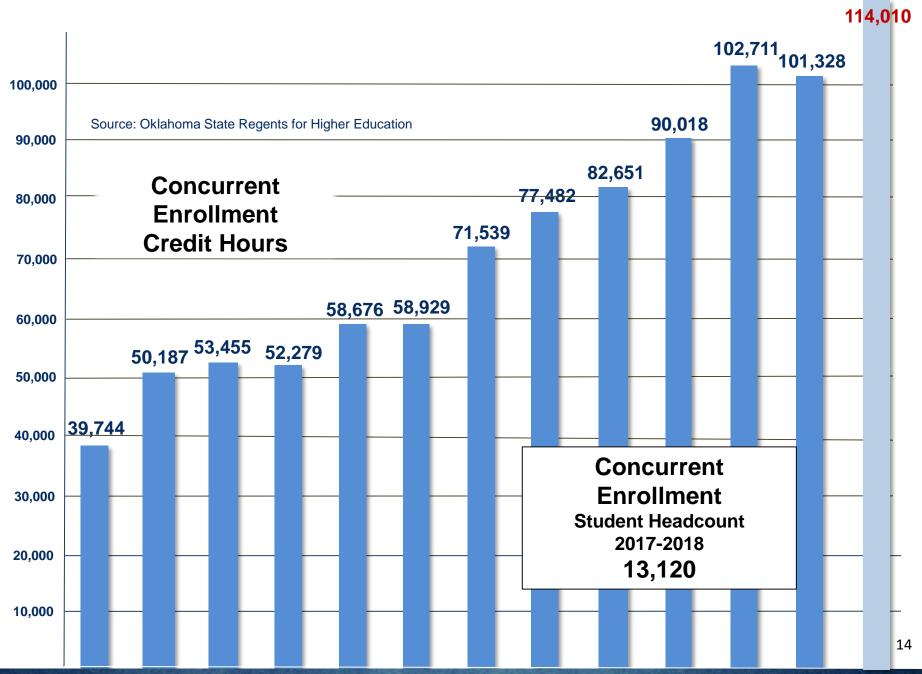
- II. Restoration of Base Operational Funding (Year 1) – \$50.5 million
- a. Increase in Number of Faculty/Instructor Positions and restoration of course sections \$20.4 million.
- b. Fixed Cost Increases \$24.3 million.
- c. Deferred Maintenance for Campus Infrastructure (Section 13 Offset) -\$5.8 million.

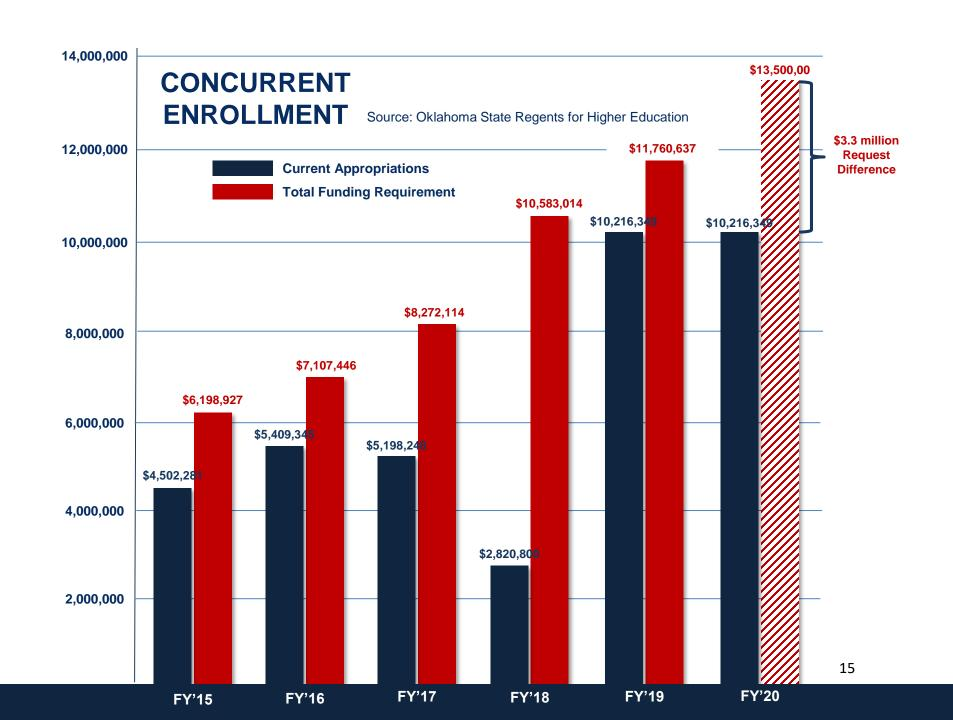


III. Financial Aid and Scholarship Programs – \$12.3 million

a. Concurrent Enrollment Program – \$3.3 million.

b. Restoration of Scholarship Programs - \$9.0 million







## Restoration of Scholarships

- 1) Academic Scholars to restore scholarship funding reductions \$2 million
- 2) National Guard Waiver Program to restore tuition waivers for guard members due to budget reductions \$955,000
- 3) Oklahoma Tuition Aid Grant (OTAG) to restore 4,000 awards \$4 million
- 4) Oklahoma Tuition Equalization Grant (OTEG) to restore 380 awards \$765,000
- **Solution 5 Regional University Baccalaureate Scholarships -** to restore freshman scholarships that were cut by 80 percent in FY17 due to state appropriations reductions \$235,000
- 6) Teacher Shortage Employment Incentive Program Restoring state appropriations to cover award amounts as designated in statute \$1 million



# FY 2020 Budget Need

FY'19 Appropriation			\$776,707,166			
FY'20 Budget Need						
1.		\$38,700,000				
2.	2. Restoration of Base Operational Funding (Year 1)*					
	a. Increase in Number of Faculty/Instructor Positions and restoration of course offerings - \$20.4 million					
	b. Fixed Cost Increases - \$24.3 million					
	c. Deferred Maintenance for Campus Infrastructure (Section 13 Offset) - \$5.8	3 million				
3.		\$12,300,000				
	a. Concurrent Enrollment Program - \$3.3 million					
	b. Restoration of Scholarship Programs - \$9.0 million					
FY'20	Total Budget Need		\$878,207,166			
¢ D:((	5 FM40 Ct + A		6404 500 000			
	erence from FY'19 State Appropriations		\$101,500,000			
% Dif	erence from FY'19 State Appropriations		13.1%			
*Six Year Higher Education Base Operational Funding Plan						
		FY'20	\$50,500,000			
		FY'21	\$44,800,000			
		FY'22	\$44,800,000			
		FY'23	\$44,800,000			
		FY'24	\$44,800,000			
		FY'25	\$44,800,000			
		Six Year Total	\$274,500,000			



## 2019 Legislative Agenda

- Concurrent Enrollment
- Faculty Salaries
- Oklahoma's Promise
- Maintain Current Law Regarding Weapons on Campus
- Implement the Task Force on the Future of Higher Education's Recommendations
- Complete College America

